

Overview of Session

Why academic planning is important

Five steps to academic planning at MU

- 1. Establish
- 2. Research
- 3. Enhance
- 4. Engage
- 5. Confirm

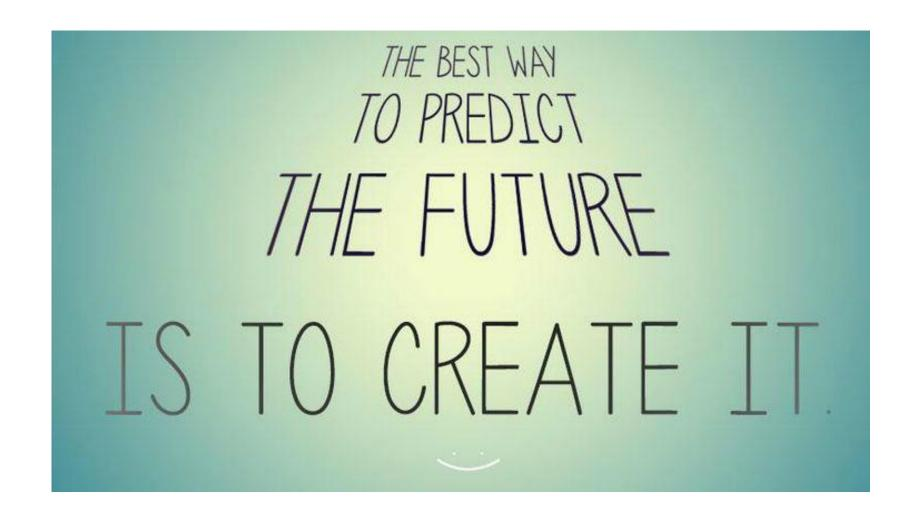
Tools and resources available to you



Why is Academic Planning important?

- Decisions made at the beginning of 2nd year impact on the remainder of your undergraduate programme.
- Students are expected to take more responsibility for their programme choices from second year, so it is important to be informed.
- Academic planning helps you shape and personalise your degree to align it with your interests, values and skills.







Step 1: Establish what programme choices are available to you

Examples of programme choices may you be asked to make at the beginning of or during second year:

- Second year subject & module choice
- Flexible pathways (single major, major w/minor or double major)
- Transfer into second year of a different programme
- Electives
- Study Abroad



Resources available for Step 1

Student Registration Guides

MH101 Arts

All first year programmes except MH101 Arts

Prospectus / University Admissions website

Departmental website(s)

Year 2 Information Page

www.maynoothuniversity.ie/year2info



Step 2: Research <u>your</u> programme choices

- What subjects are available to you and in which pathway(s)?
- Can I transfer into second year of a different programme? What are the criteria for transfer?
- What module choices are available to you in second year and in third year?
- What is an Elective and how does it work? Why should you consider taking an Elective?
- When do applications for Erasmus+ and Study Abroad open/close?



Second Year Flexible Pathways

Single Major – 60 credits of one subject

Subject 1 – 60 credits

Double Major – 30 credits in two subjects

Subject 1 – 30 credits

Subject 2 – 30 credits

Major with minor – 40 credits in one subject; 20 credits in the other

Subject 1 – 40 credits

Subject 2 - 20 credits

Second Year Science – 20 credits each in three subjects

Subject 1 − 20 credits | Subject 1 − 20 credits | Subject 1 − 20 credits



Resources & Tools for Step 2

CourseFinder

Student Registration Guides

Electives webpage: www.maynoothuniversity.ie/electives

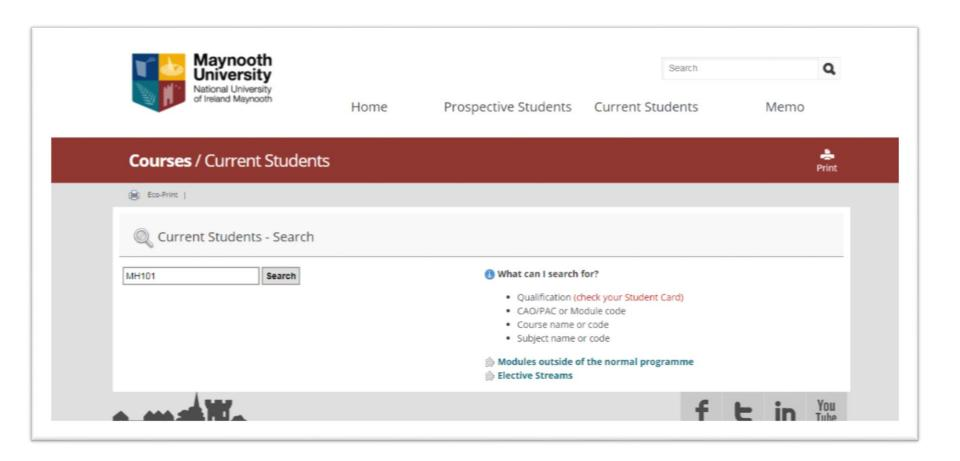
University International Office

International Exchange Erasmus
Student Network https://esn.org/





CourseFinder





Step 3: Identify more ways to enhance your degree

A Maynooth University degree is more than what happens in the classroom!

Have you considered?

- MUSE Award Maynooth University Student Experience Award
- SPUR Summer Programme for Undergraduate Research
- Clubs & Societies
- StudentVolunteer.ie



Resources & Tools for Step 3

SPUR:

www.maynoothuniversity.ie/experiential-learning/research

MUSE:

<u>www.maynoothuniversity.ie/experiential-learning/student-experience-</u> award

Clubs & Societies:

https://msulife.ie/

Volunteering on campus or in the community:

www.studentvolunteer.ie



Step 4: Engage with advisory services

Careers Development Centre

www.maynoothuniversity.ie/careers

- One-to-one appointments with Careers Advisor
- Career Talks
- Employer presentations
- Free take-away literature
- Computers for use in the Career Development Centre Information Room for assessment tests/careers work
- Careers Interest Tests
- Graduate destination reports

Programme Advisory Office

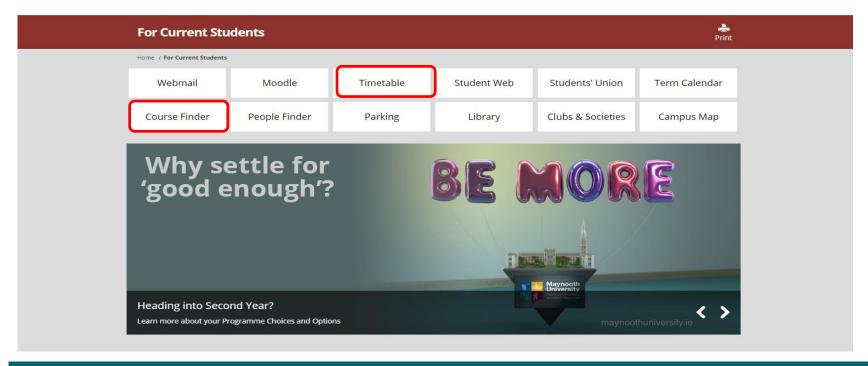
www.maynoothuniversity.ie/programme -advisory-office

- One-to-one appointments to discuss programme choices
- Programme Advisory Team Call Centre & Drop in during registration periods
- Year 2 Information Sessions
- Exam Results & Options
 Information sessions each June
- Dedicate information webpages by year e.g. Year 2 Info page



Step 5: Confirm that your programme choices are viable

Registration for all modules are subject to usual timetable viability and requirements in your main subjects.





Tool for Step 5: Timetable Builder

- 1. www.maynoothuniversity.ie/current-students
- 2. Select Timetable
- Expand Academic dropdown and select 'Academic timetable in Timetable Viewer'
- 4. Follow the instructions on screen
- 5. Be sure that there are no timetable clashes before registering for second year in September 2018



Summary of five steps to academic planning

- Establish what programme choices are available to you
- Research your programme choices
- Identify more ways to enhance your degree
- Engage with the University advisory services
- Confirm that your programme choices are possible



Summary of Key Resources & Tools

For Current Students webpages, including:

- CourseFinder
- Timetable builder
- Electives webpage
- Specific Year Information Pages: Year 1, Year 2 and 3rd &Final
 Year

Also,

- Student Registration Guides
- Programme Advisory Office
- Careers Development Centre
- Departmental websites and Lecturers



Programme Advisory Office Contact Details

Located on ground floor of Rowan House

Email: <u>programme.choices@mu.ie</u>

Phone: 01 474 7428

Website: <u>www.maynoothuniversity.ie/programme-advisory-office</u>

Book an appointment: https://muprogrammechoices.youcanbook.me/



MU Programme Advisory Team



@MU_ProgrammeAdv

